



Remove and clean the pit.



After six to eight weeks, the pit will crack and begin to grow roots.



Pierce the pit with four toothpicks



When the stem grows to 15cm again, pot your tree into a pot with rich humus soil. Leave the top of the seed exposed and place on a sunny windowsill.



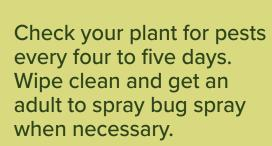
Make sure you water regularly and watch your tree grow.

## CARING FOR YOUR AVOCADO TREE

When the stem is 30cm tall, pick off the top two sets of leaves to encourage your plant to grow.



Water often, the soil should always be moist but not saturated.



Bring your avocado tree inside in autumn/winter, before the

temperature drops below 7°C.



